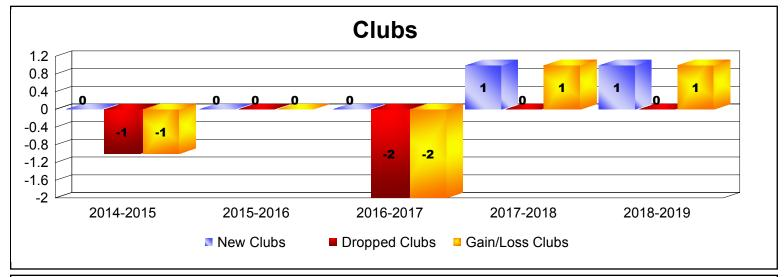
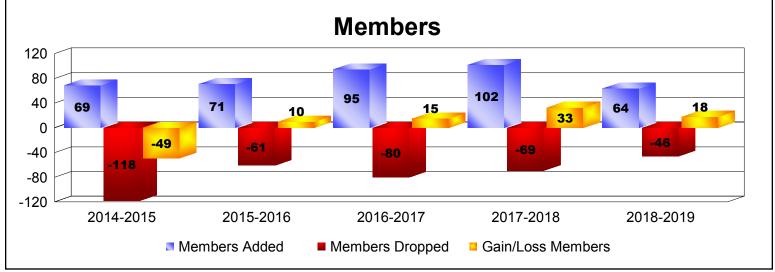
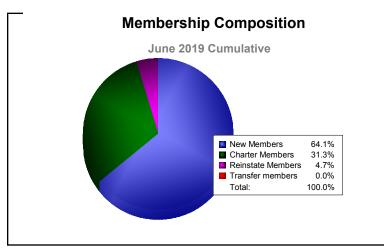
District T 3

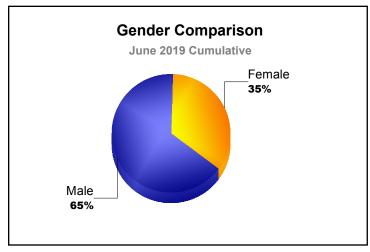
As of June 2019 Cumulative

Year	New Clubs	Dropped Clubs	Gain/ Loss Clubs	New Members	Charter Members	Reinstate Members	Transfer Members	Total Member Added	Total Members Dropped	Gain/ Loss Members
2014-2015	0	-1	-1	52	2	5	10	69	-118	-49
2015-2016	0	0	0	70	0	0	1	71	-61	10
2016-2017	0	-2	-2	82	2	0	11	95	-80	15
2017-2018	1	0	1	67	30	2	3	102	-69	33
2018-2019	1	0	1	41	20	3	0	64	-46	18
Average	0	-1	0	62	11	2	5	80	-75	5









MBR0065 Page 1 of 1 10/3/2019 3:11:52PM